

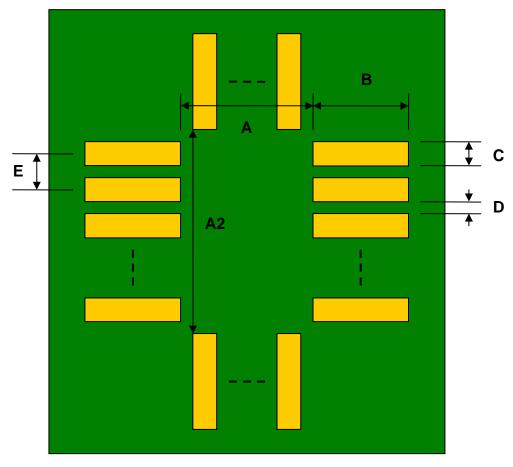
Datasheet revision 1.0

www.Proto-Advantage.com

PLCC-44/JLCC-44 to DIP-44 SMT Adapter (1.27 mm pitch, 17.5 x 17.5 mm body)

DIMENSIONS						
REF.	mm			inches		
	MIN.	TYP.	MAX.	MIN.	TYP.	MAX.
Α		14.25				
A2		14.25				
В		2.75				
С		0.80				
D		0.47				
Е		1.27				
F					0.600	
G					0.100	
Н					0.025	

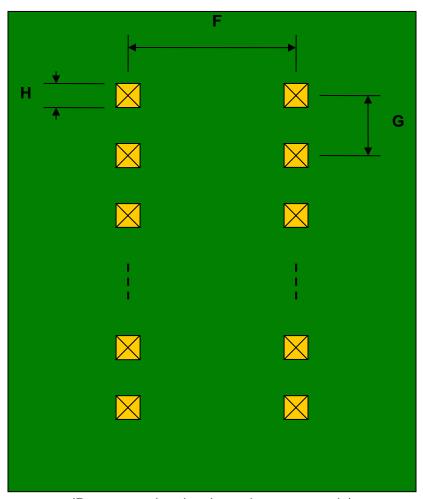
Top View (SMT Footprint)



(Representative drawing only - not to scale)

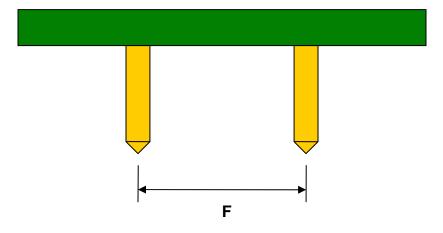


Bottom View (DIP Pins)



(Representative drawing only - not to scale)

Side View (DIP Pins)



(Representative drawing only - not to scale)

